

Bulletin no. 6000 Rev. 5 © 2000, 2001, 2003 ZOOK Enterprises, LLC, all rights reserved Printed in U.S.A. 4-03-2500-10M-CGG ZOOK Rupture Disks provide many exclusive performance and service benefits. Information contained in this bulletin **should not** be applied to other rupture disks including impervious graphite designs of similar appearance.

# **ZOOK** Graphite Rupture Disks...

protect equipment and personnel from the effects of overpressurization in static and dynamic pressurized systems. The disk is designed to rupture at a predetermined burst rating when installed in a piping system.

Each disk is made from a single piece of graphite, a high-purity form of carbon, which is impregnated with phenolic resin. The resulting material, called impervious graphite, is impermeable and is resistant to most corrosives.

Easy to install and maintain, disks:

- are tamperproof
- have no springs or moving parts
- mount directly between standard flanges without special holders.

Options and accessories increase the flexibility of standard disks. TFE coated disks offer stick-resistant surfaces. Special gaskets and stainless steel armor are also available. Spacer rings let you replace metal rupture disks without requiring piping modification. For unique applications, our engineering department will work with you to create a custom-designed disk.

ZOOK is the first and largest company in the world committed to manufacturing QUALITY impervious graphite rupture disks, through product innovations and superior service. ZOOK is the first graphite rupture disk manufacturer to earn the ASME Code UD symbol stamp and certificate of authorization. ZOOK is also certified in accordance with the Pressure Equipment Directive (PED 97/23/EC) and can provide C€ marked Graphite Rupture Disks. ZOOK's quality management system is certified to ISO 9001 and TÜV standards.

#### In addition:

 ZOOK offers 1-day shipment of disks with over 100 rating and diameter combinations. Service personnel are also available 24 hours-a-day, 7 daysa-week, 365 days-a-year to handle your emergency shut-down needs

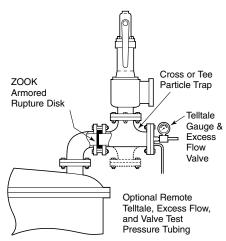
- produces a standard line of graphite disks as small as 1/2" diameter and disks with burst ratings as low as 0.25 psig
- tests disk performance at cryogenic and elevated temperatures

# Applications

ZOOK Disks enhance *SAFETY* in chemical, petrochemical, pharmaceutical, food, medical, and related processing systems around the world. Other applications include: storage tanks, tank trailers, rail cars, barges, pressured switchgear, and air conditioning compressors.

ZOOK Disks also increase *system efficiency* by:

- eliminating back pressure effects on overpressure devices in common vent lines
- solving sourcing and cost problems for disks used with highly corrosive fluids
- offering ultra low rated pressure settings
- preventing relief valves from fouling and leaking



# Installation

ZOOK Graphite Rupture Disks fit directly between standard flanges without the need for additional holders.

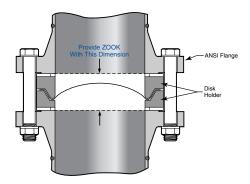
A flow arrow on each disk indicates proper orientation.

Armor provides additional protection from extraneous stress to the disk resulting from misaligned piping. Armor is standard on selected diameter and burst ratings and is required in fire case and toxic services. See ARMOR, page 7, for more information. Gaskets should be ring type, nonmetallic, relatively soft, and properly sized. See GASKETS, page 8, for more information.

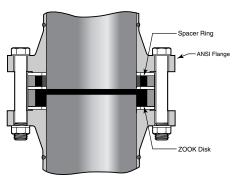
Normal good practice should be followed when making flange connections. Particular attention should be paid to ensure:

- concentric alignment of the disk and gaskets
- uniform cross-tightening of flange bolts
- adequate support of piping to withstand external loading and thrust during blowdown
- protection of personnel and equipment against high velocity open discharge of process material and rupture disk particles

#### **METAL Rupture Disk Installation**



#### **Graphite Rupture Disk Replacement**



When replacing a metal rupture disk with a ZOOK Graphite Rupture Disk, a graphite lined armored spacer ring can be provided to fill the space of existing flange face-to-face distance, eliminating the need for piping modifications.

Detailed installation instructions are provided with each disk.

# **MONO** Type Disks

## the best choice for low and intermediate burst ratings

- Sizes 1/2" thru 24" diameters
- Designed to fit ANSI Class 150 flanges (Higher ratings to fit Class 300 flanges are furnished in the INVERTED and DUPLEX Type Disks)
- Burst ratings 0.25 to 150 psig
- 0% manufacturing range
- Operating pressures to 90% of the disk's marked burst pressure (Contact ZOOK for operating ratio for burst pressures below 15 psig)
- Temperature ratings -290°F to +700°F (-179°C to +371°C). Maximum temperature rating without insulation is 430°F (221°C) or 700°F (371°C) with insulation. Contact ZOOK for higher temperature ratings. The specified temperature shall be at the disk location at the time when the disk is expected to rupture
- Counterbored side of the disk contacts the process media
- Vacuum supports are available for ratings below 25 psig
- May be configured to withstand high back pressure generated in closed piping systems – request Bak-Pressure<sup>™</sup> bulletin
- Stocked MONO Disks, ready for immediate shipment Sizes: 1", 1-1/2", 2", 3", 4", 6", 8" to fit ANSI Class 150 flanges

Burst Ratings: 10, 15, 20, 25, 30, 40, 50, 75, 100, 125, 150 psig @ 72°F (22°C)

- Note: Sizes 6" and 8" with burst ratings 125 and 150 psig @ 72°F (22°C) are stocked in INVERTED type
- ASME UD stamping available

#### Certified Flow Resistance Factor (Krgl)

Support Style	K <sub>rgl</sub>
MONO – no support	0.26
MONO – with bar	2.40
MONO – with cross	5.40
MONO – with ring	6.44
MONO – with plate	15.70

#### Specifications – ANSI Class 150

	Minimum net flow area (MNFA) Sq. inches						Disk Dimensions			Burst Ratings	
Nominal		Vacu	um suppo	rt style					psig		
Disk Sizes	Full	$\cap$				Dian	neter	Thic	kness*		
Sizes	Bore	Ring	Bar	<b>B</b> Cross	Plate	I.D.	O.D.	Standard Disk	Insulated Unit	Min.	Max.
1/2″	0.30	N/A	N/A	N/A	N/A	0.622″	1-3/4″	5/8″	1-3/4″	25	150
3/4″	0.53	N/A	N/A	N/A	N/A	0.824″	2-1/8″	5/8″	1-3/4″	25	150
1″	0.78	0.44	0.60	0.47	0.32	1″	2-1/2″	7/8″	2-1/4″	10	150
1-1/2″	1.76	N/A	1.34	1.05	0.72	1-1/2″	3-1/4″	7/8″	2-1/4″	7	150
2″	3.14	N/A	2.39	1.86	1.30	2″	4″	7/8″	2-1/4″	3	150
3″	7.06	N/A	5.56	4.31	2.95	3″	5-1/4″	7/8″	2-1/4″	2	150
4″	12.56	N/A	10.56	8.81	5.47	4″	6-3/4″	7/8″	2-1/4″	1.5	150
6″	28.27	N/A	22.27	17.27	12.05	6″	8-5/8″	7/8″	2-1/4″	1	100
8″	50.26	N/A	40.26	31.82	21.14	8″	10-7/8″	1-1/8″	2-3/4″	0.50	100
10″	78.53	N/A	63.53	50.78	32.66	10″	13-1/4″	1-1/2″	3-3/8″	0.25	100
12″	113.09	N/A	89.09	69.09	47.24	12″	16″	2″	4-3/8″	0.25	75
14″	137.88	N/A	108.06	83.31	58.07	13-1/4″	17-5/8″	2-1/4″	4-7/8″	0.25	50
16″	182.65	N/A	144.52	112.65	84.49	15-1/4″	20-1/8″	2-1/2″	5-3/8″	0.25	50
18″	233.70	N/A	181.95	153.70	104.31	17-1/4″	21-1/2″	2-3/4″	5-7/8″	0.25	50
20″	291.03	N/A	233.28	184.53	122.49	19-1/4″	23-3/4″	3″	6-3/8″	0.25	40
24″	424.55	N/A	354.80	294.05	190.61	23-1/4″	28-1/8″	3″	6-3/8″	0.25	25

\*Standard disk thickness does not include gaskets.

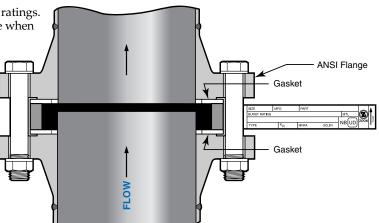
Insulated unit thickness includes all gaskets

Note: Maximum pressure rating of ANSI Class 150 flanges is 290 psig @ 100°F (38°C).

The maximum pressure rating is lower at higher temperatures.

Reference ASME/ANSI B16.5





#### Required Vacuum Support Style for Full Vacuum Service

Size	Burst Rating	Support Style
1″	below 25 psig	MONO – with ring
1-1/2″	below 25 psig	MONO – with bar
2" - 14"	9 to 25 psig	MONO – with bar
2″ - 14″	5 to below 9 psig	MONO – with cross
2" - 14"	below 5 psig	MONO – with plate

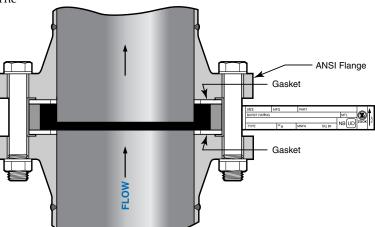
Contact ZOOK for sizes 16" and larger

# **INVERTED Type Disks**

# the best choice for higher burst ratings

- Sizes 1/2" thru 24" diameters
- Designed to fit ANSI Class 150 and 300 flanges
- Burst ratings 0.25 to 1,000 psig or higher
- 0% manufacturing range
- Flat surface of the disk contacts the process media
- Plat surface of the disk contacts the process media
  Operating pressures to 90% of the disk's marked burst pressure (Contact ZOOK for operating ratio for burst pressures below 15 psig)
  Temperature ratings -290°F to +700°F (-179°C to +371°C) Maximum temperature rating without insulation is 430°F (221°C) or 700°F (371°C) with insulation. Contact ZOOK for higher temperature ratings. The specified temperature shall be at the disk location at the time when the disk is expected to rupture
- Stocked INVERTED Disks, ready for immediate shipment. Sizes: 1", 1-1/2", 2", 3" to fit ANSI Class 300 flanges Burst Ratings: 175, 200, 225, 250, 275, 300 psig @ 72°F (22°C)
- Note: Sizes 6" and 8"ANSI Class 150 flanges with burst ratings
- 125, 150 psig @ 72°F (22°C) are stocked in INVERTED type
- ANSI Class 300 disks are armored
- ASME UD stamping available





#### Certified Flow Resistance Factor (Krgl)

	v
Туре	K <sub>rgl</sub>
INVERTED	0.64

#### Specifications – ANSI Class 150

	Minimum		Disk Dime	Bur	st Ratings		
Nominal Disk	net flow area				psig		
Sizes	(MNFA) sq. inches	I.D.	O.D.	Standard Disk	Insulated Unit	Min.	Max.
1/2″	0.30	0.622″	1-3/4″	5/8″	1-3/4″	25	above 1000
3/4″	0.53	0.824″	2-1/8″	5/8″	1-3/4″	25	above 1000
1″	0.78	1″	2-1/2″	7/8″	2-1/4″	10	above 1000
1-1/2″	1.76	1-1/2″	3-1/4″	7/8″	2-1/4″	7	1000
2″	3.14	2″	4″	7/8″	2-1/4″	3	300
3″	7.06	3″	5-1/4″	7/8″	2-1/4″	2	300
4″	12.56	4″	6-3/4″	7/8″	2-1/4″	1.5	250
6″	28.27	6″	8-5/8″	7/8″	2-1/4″	1	170
8″	50.26	8″	10-7/8″	1-1/8″	2-3/4″	0.50	170
10″	78.53	10″	13-1/4″	1-1/2″	3-3/8″	0.25	150
12″	113.09	12″	16″	2″	4-3/8″	0.25	150
14″	137.88	13-1/4″	17-5/8″	2-1/4″	4-7/8″	0.25	150
16″	182.65	15-1/4″	20-1/8″	2-1/2″	5-3/8″	0.25	150
18″	233.70	17-1/4″	21-1/2″	2-3/4″	5-7/8″	0.25	below 150
20″	291.03	19-1/4″	23-3/4″	3″	6-3/8″	0.25	below 150
24″	424.55	23-1/4″	28-1/8″	3″	6-3/8″	0.25	below 150

#### Specifications - ANSI Class 300

1/2″	0.30	0.622″	2″	5/8″	1-3/4″	25	above 1000
3/4″	0.53	0.824″	2-1/2″	5/8″	1-3/4″	25	above 1000
1″	0.78	1″	2-3/4″	1″	2-1/2″	10	above 1000
1-1/2″	1.76	1-1/2″	3-5/8″	1″	2-1/2″	7	1000
2″	3.14	2″	4-1/4″	1″	2-1/2″	3	500
3″	7.06	3″	5-3/4″	1-1/4″	3″	2	500
4″	12.56	4″	7″	1-1/4″	3″	1.5	500
6″	28.27	6″	9-3/4″	1-3/4″	4″	1	450
8″	50.26	8″	12″	2-1/4″	5″	0.50	450

\*Standard disk thickness does not include gaskets. Insulated unit thickness includes all gaskets

Note: Maximum pressure rating of ANSI Class 150 flanges is 290 psig @ 100°F (38°C). ANSI Class 300 flanges is 750 psig @ 100°F (38°C). The maximum pressure rating is lower at higher temperatures.Reference ASME/ANSI B16.5

# **DUPLEX Type Disks**

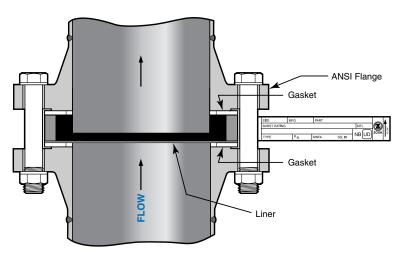
# the best choice for applications involving highly oxidizing agents and halogens

- Disks extend corrosion resistance by utilizing a liner on the flat surface of the disk that contacts the process media
- Disks are capable of resisting virtually any corrosive except elemental free fluorine
- Sizes 1/2" thru 24" diameters
- Designed to fit ANSI Class 150 and 300 flanges
- Burst ratings 0.50 to 1000 psig or higher
- 0% manufacturing range
- Operating pressures to 90% of the disk's marked burst pressure (Contact ZOOK for operating ratio for burst pressures below 15 psig)
- Temperature ratings -290°F to +700°F (-179°C to +371°C) Maximum temperature rating without insulation is 430°F (221°C) or 700°F (371°C) with insulation. Contact ZOOK for higher temperature ratings. The specified temperature shall be at the disk location at the time when the disk is expected to rupture
- External type vacuum supports are available for vacuum service (Contact ZOOK when vacuum is present)
- ANSI Class 300 disks are armored
- ASME UD stamping available

#### Certified Flow Resistance Factor (Krgl)

Туре	К <sub>rgl</sub>
DUPLEX	0.64





#### Specifications - ANSI Class 150

	Minimum		Disk Dime		Bur	st Ratings		
Nominal Disk	net flow area	Diam	Diameter		Thickness*		psig	
Sizes	(MNFA) sq. inches	I.D.	0.D.	Standard Disk	Insulated Unit	Min.	Max.	
1/2″	0.30	0.622″	1-3/4″	5/8″	1-3/4″	25	above 1000	
3/4″	0.53	0.824″	2-1/8″	5/8″	1-3/4″	25	above 1000	
1″	0.78	1″	2-1/2″	7/8″	2-1/4″	10	above 1000	
1-1/2″	1.76	1-1/2″	3-1/4″	7/8″	2-1/4″	7	1000	
2″	3.14	2″	4″	7/8″	2-1/4″	3	300	
3″	7.06	3″	5-1/4″	7/8″	2-1/4″	2	300	
4″	12.56	4″	6-3/4″	7/8″	2-1/4″	1.5	250	
6″	28.27	6″	8-5/8″	7/8″	2-1/4″	1	170	
8″	50.26	8″	10-7/8″	1-1/8″	2-3/4″	0.75	170	
10″	78.53	10″	13-1/4″	1-1/2″	3-3/8″	0.50	150	
12″	113.09	12″	16″	2″	4-3/8″	0.50	150	
14″	137.88	13-1/4″	17-5/8″	2-1/4″	4-7/8″	0.50	150	
16″	182.65	15-1/4″	20-1/8″	2-1/2"	5-3/8″	0.50	150	
18″	233.70	17-1/4″	21-1/2″	2-3/4″	5-7/8″	0.50	below 150	
20″	291.03	19-1/4″	23-3/4″	3″	6-3/8″	0.50	below 150	
24″	424.55	23-1/4″	28-1/8″	3″	6-3/8″	0.50	below 150	

#### **Specifications – ANSI Class 300**

1								
1/2″	0.30	0.622″	2″	5/8″	1-3/4″	25	above 1000	
3/4″	0.53	0.824″	2-1/2″	5/8″	1-3/4″	25	above 1000	
1″	0.78	1″	2-3/4″	1″	2-1/2″	10	above 1000	
1-1/2″	1.76	1-1/2″	3-5/8″	1″	2-1/2″	7	1000	
2″	3.14	2″	4-1/4″	1″	2-1/2″	3	500	
3″	7.06	3″	5-3/4″	1-1/4″	3″	2	500	
4″	12.56	4″	7″	1-1/4″	3″	1.5	500	
6″	28.27	6″	9-3/4″	1-3/4″	4″	1	450	
8″	50.26	8″	12″	2-1/4″	5″	0.75	450	
	3/4" 1" 1-1/2" 2" 3" 4" 6"	3/4"         0.53           1"         0.78           1-1/2"         1.76           2"         3.14           3"         7.06           4"         12.56           6"         28.27	3/4"         0.53         0.824"           1"         0.78         1"           1-1/2"         1.76         1-1/2"           2"         3.14         2"           3"         7.06         3"           4"         12.56         4"           6"         28.27         6"	3/4"         0.53         0.824"         2-1/2"           1"         0.78         1"         2-3/4"           1-1/2"         1.76         1-1/2"         3-5/8"           2"         3.14         2"         4-1/4"           3"         7.06         3"         5-3/4"           4"         12.56         4"         7"           6"         28.27         6"         9-3/4"	3/4"         0.53         0.824"         2-1/2"         5/8"           1"         0.78         1"         2-3/4"         1"           1-1/2"         1.76         1-1/2"         3-5/8"         1"           2"         3.14         2"         4-1/4"         1"           3"         7.06         3"         5-3/4"         1-1/4"           4"         12.56         4"         7"         1-1/4"           6"         28.27         6"         9-3/4"         1-3/4"	$\begin{array}{c ccccccccccccccccccccccccccccccccccc$	$\begin{array}{c ccccccccccccccccccccccccccccccccccc$	$\begin{array}{c ccccccccccccccccccccccccccccccccccc$

\*Standard disk thickness does not include gaskets. Insulated unit thickness includes all gaskets

Note: Maximum pressure rating of ANSI Class 150 flanges is 290 psig @ 100°F (38°C). ANSI Class 300 flanges is 750 psig @ 100°F (38°C). The maximum pressure rating is lower at higher temperatures. Reference ASME/ANSI B16.5

# **TWO-WAY Type Disks**

# dual rated to protect against two different pressures in opposite directions

- Applications include protection of storage tanks against both excess vacuum and overpressure when single vessel entry is required
- Sizes 1-1/2" thru 24" diameters
- Designed to fit ANSI Class 150 flanges.
- Contact ZOOK for ANSI Class 300 flanges
- Burst ratings 0.25 to 1000 psig or higher
- 0% manufacturing range
- Operating pressures to 90% of the disk's marked burst pressure (Contact ZOOK for operating ratio for burst pressures below 15 psig)
- Temperature ratings -290°F to +430°F (-179°C to +221°C). Contact ZOOK for higher temperature ratings. The specified temperature shall be at the disk location
- The specified temperature shall be at the disk location at the time when the disk is expected to rupture
- Optional liner available on flat side of disk to extend corrosion resistance
- Carbon steel armor standard, 316SS optional
- Furnished complete with TFE gaskets attached. Other gasket materials are available
- Generally a minimum differential of 10 psi is required between burst ratings. Contact ZOOK for other burst rating combinations

#### Specifications – ANSI Class 150

Nominal		Disk Dimensions				
Disk	Disk Diameter Sizes I.D. O.D.		Thislusset	Burst Rating		
Sizes			Thickness*	psig		
1-1/2″	1-1/2″	3-1/4″	1-1/8″	7		
2″	2″	4″	1-1/8″	3		
3″	3″	5-1/4″	1-1/8″	2		
4″	4″	6-3/4″	1-1/8″	1.5		
6″	6″	8-5/8″	1-1/8″	1		
8″	8″	10-7/8″	1-3/8″	0.50		
10″	10″	13-1/4″	1-3/4″	0.25		
12″	12″	16″	2-1/4″	0.25		
14″	13-1/4″	17-5/8″	2-1/2″	0.25		
16″	15-1/4″	20-1/8″	2-3/4″	0.25		
18″	17-1/4″	21-1/2″	3″	0.25		
20″	19-1/4″	23-3/4″	3-1/4″	0.25		
24″	23-1/4″	28-1/8″	3-1/4″	0.25		

\*Disk thickness includes all gaskets.

# **Technical Data**

## **Testing Method**

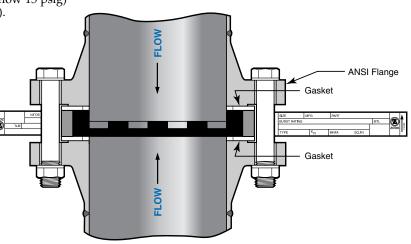
**Standard disks** are rated at the specified burst pressure without applying a Manufacturing Design Range (MDR) by bursting two or more disks to establish burst accuracy. Where higher than room temperature (+40°F to +100°F) service is specified, oven tests can be conducted, or disks can be room temperature tested with compensation made using a temperature curve developed specifically for our disks. (These disks are designated *Chart Compensated Disks.*)

*ĂSME disks* are tested at the specified coincident temperature.

## **ASME Code and Jurisdictional Regulations**

Most jurisdictions require ASME Code compliance on Boiler and Pressure Vessel construction. All pressure vessels within the scope of the ASME Code Section VIII, Div. 1 shall be provided with pressure relief devices. It is the responsibility of the *user* to ensure that the required devices are properly installed prior to initial operation of the pressure vessels.





If company policy or jurisdictional regulation requires ASME Code compliance, the rupture disk devices used for pressure vessel overpressure protection shall bear the ASME Code UD symbol. The UD marking is the manufacturer's declaration that the device was manufactured in full compliance with the ASME Code.

Disks specified to ASME Code requirements are rated using a 0% MDR unless a special MDR is specified and agreed upon. 0% MDR disks are marked with the specified burst rating. Refer to the certified type for the flow resistance factors ( $K_r$ ) and the Minimum Net Flow Area (MNFA).

## **Pressure Ratings and Burst Tolerances**

Burst ratings range from 0.25 psig to above 1000 psig for sizes 1/2" thru 24". Refer to minimum and maximum values in tables provided for each disk. Standard burst tolerances are:

Pressure Rating psig @ 72°F (22°C)	Burst Tolerance
Above 40	±5%
15 to 40	±2.0 psi
5 to less than 15	±1.0 psi
Above 1 to less than 5	±0.75 psi
1 or less	+0.75 psi / - 0

Contact ZOOK for tighter burst tolerance

### **Corrosion Resistance**


Depending on the type of options, ZOOK Graphite rupture disks can be subjected to almost any corrosive with the exception of free fluorine. A reference guide with corrosion resistance information is available upon request for use when specifying ZOOK Graphite Rupture Disks.

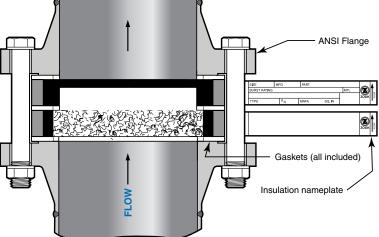
This simplified guide offers compatibility with common corrosives. Where there is doubt about compatibility, a sample of ZOOK Enterprises graphite can be supplied on request for your onsite evaluation. Please contact the factory if you have any questions.

# **Insulated Unit**

## for temperatures exceeding 430°F (221°C) to 700°F (371°C)

- Furnished as an attached unit. Disk's nameplate rating must be established at the cold face temperature of the insulation
- NOT available for TWO-WAY Disks or disks with ring or plate vacuum supports
- Insulated Units are supplied armored with required insulation and gaskets for service above 430°F (221°C) to 700°F (371°C). Standard armor is carbon steel, gaskets are non-asbestos, and insulation is spun alumina/silica. This insulation prohibits use with liquids and some corrosives. Other materials are available upon request
- For temperatures exceeding 700°F (371°C) contact ZOOK





### Vacuum

Disks are self-supporting up to full vacuum at burst ratings of 25 psig and higher. At lower pressures, integral vacuum supports are available only for MONO Disks. External vacuum supports are available for DUPLEX Disks. Contact ZOOK for partial vacuum services.

## **Dimensional Standards**

Standard disks fit directly between ANSI Class 150 or 300 flanges with flat or raised faces. Flat ring gaskets are required and can be attached to the disk before shipment. Contact ZOOK for flange requirements other than ANSI.

## **Capacity and Flow Resistance**

Full bore opening at time of rupture is a consistent characteristic of ZOOK Disks and results in very low flow resistance values ( $K_r$ ). Refer to  $K_r$  values in tables provided for each disk type.

## Service Life

Indefinite service life is normal in static systems. Replacement is unnecessary at operating-pressure to burst-rating ratios to 90%. In cycling service, this ratio should be lowered.

### **Burst Sensors**

For remote and quick detection of a ruptured condition, ZOOK offers the ZENSOR™: Rupture disk and sensing element are integral parts of the electrical circuit to eliminate false readings. Model BA: An external re-usable and replaceable indicator. Specify Model BA-L for optional leak detection.

### Armor

Armor is available on any standard style, size and rating of graphite rupture disk. Standard material is Carbon Steel (316SS optional). Armor is required on the following:

- Disks for ANSI Class 300 flanges
- TWO-WAY Type Disks
- Disks rated for temperatures above 338°F (170°C), regardless of disk style or flange class
- Disks for ANSI Class 150 flanges. See table at right with the following sizes and burst ratings:

Sizes	Rated Over psig @ 72°F (22°C)
1/2″ - 3″	150
4″	100
6″ - 10″	75
12″ - 24″	50

Where fire or blowdown temperatures exceeding 338°F (170°C) are design considerations, armor is required. Armored disks typically withstand the same conditions, i.e. blowdown temperatures, as the piping.

Disks not covered above are furnished unarmored unless armor is specifically ordered. Armor is highly recommended for:

- added safety
- greater reliability
- easier installation.

# Gaskets



# **Corrosion Guide**

Refer to the chart to determine which disk is best suited for your system fluid. Corrosives not shown can typically be accommodated by our unlined Graphite Disks. If in doubt, use the DUPLEX Disk or contact ZOOK to obtain a material sample for testing.

INSULATED Disks cannot be used with liquids, hydrofluoric and phosphoric acids or concentrated alkalis.

Chemicals requiring ZOOK Duplex Type Disk. F= Specify Duplex Disk with FEP Liner				
Aluminum Hydroxide	lodine – <b>F</b>			
Aststine	Lithium			
Bromine – F	Nitric Acid			
Bromine (water) - F	Nitrous Acid			
Calcium Chlorate	Nitrous Oxide			
Calcium Hydroxide	Oleum			
Calcium Hypochlorite	Potassium (Liquid)			
Castor Oil	Potassium Chlorate			
Caustic Potash	Potassium Hydroxide			
Caustic Soda	Potassium Hypochlorite			
Chloral – F	Potassium Persulfate			
Chlorine Triflouride – F	Rubidium (Liquid)			
Chlorobenzene – F	Sodium Chlorate			
Chloroform – F	Sodium Hydroxide			
Chromic Acid	Sodium Hypochlorite			
Francium	Sulfuric Acid			
Hydrofluoric Acid	Sulfurous Acid			
Hydrogen Peroxide	Sulfur Trioxide (Oleum)			

Standard liner materials is PTFE. Other liner materials available upon request: FEP, PFA, Kynar, Haylar

The information in this chart should be used as a general guide to the selection of the suitable material. Variations in the chemical behavior could be different due to factors such as temperature, pressure, concentration or mixture of chemicals. While utmost care was used in compiling this chart, we assume no responsibility for it's accuracy and completeness. Specifications are subject to change without notice.

Gaskets used with graphite disks are stocked in the following materials: Neoprene, Non-asbestos, solid PTFE, and PTFE envelope. Gaskets can be supplied loose or attached to the disk (Note: field replacement of gaskets NOT recommended on TWO-WAY Disks or Insulated Units)

When supplying your own gaskets, follow dimensions in the chart, especially the inside diameter which provides proper clearance to ensure accurate burst. 1/8" thick gasket is recommended. Gaskets for INSULATED Disks are made from high-temperature material and are always supplied attached.

#### **Gasket Dimensions**

Nominal	Flanges			
Disk Sizes	ANSI Class 150		ANSI Class 300	
	I.D.	0.D.	I.D.	0.D.
1/2″	7/8″	1-3/4″	7/8″	2″
3/4″	1-1/8″	2-1/8″	1-1/8″	2-1/2"
1″	1-5/16″	2-1/2"	1-5/16″	2-3/4″
1-1/2″	1-29/32"	3-1/4″	1-29/32"	3-5/8″
2″	2-1/2"	4″	2-1/2"	4-1/4″
3″	3-3/4″	5-1/4″	3-3/4"	5-3/4″
4″	5″	6-3/4″	4-3/4″	7″
6″	7-1/8″	8-5/8″	7-1/8″	9-3/4″
8″	8-7/8″	10-7/8″	9″	12″
10″	11-5/8″	13-1/4″	N/A	N/A
12″	13-3/4″	16″	N/A	N/A
14″	14-1/2″	17-5/8″	N/A	N/A
16″	17″	20-1/8″	N/A	N/A
18″	19-1/2"	21-1/2"	N/A	N/A
20″	21-3/4″	23-3/4″	N/A	N/A
24″	25″	28-1/8″	N/A	N/A

#### Interchanging with **Other Manufacture's Product**

ZOOK's manufacturing process utilizes synthetic graphite impregnated with a particular resin utilizing a proprietary process; therefore, it is not a safe assumption that different brands of graphite rupture disks are equal and interchangeable.

#### WARNING

If a disk ruptures, material may:

- vent at high velocity with significant reaction thrust force
- · contain disk particles and other solids and liquids
- be toxic or flammable.

The end user must make provisions to prevent personal injury and equipment damage. Use of disks described in this bulletin are intended for use only by persons with requisite technical skill and at their own discretion and risk. Because application, installation, and use are beyond our control, we make no warranties expressed or implied and do not assume any liability exceeding purchase price of the disk.

It is the responsibility of the end user to fully understand his process and determine the disk needed to properly protect the system.

## **ZOOK** USA JD 16809 Park Circle Drive Toll Free

PED COMPLIANT

ISO 9001

Chagrin Falls, OH 44022 Phone 440.543.1010

800.543.1043 440.543.4930 Fax E-Mail sales@zook.cc

**PROCESS** Equip., inc. 4400 South Service Road Burlington, ON Can. L7L 5R8 Phone 905.681.2885

Toll Free 800.370.6057 Fax 905.681.8838 E-Mail sales@proquipdisk.com Unit 33, Dinnington Business Centre Colliery Close, Outgang Lane Dinnington, Sheffield UK S25 3QX Phone 0044 (0) 1909 560999 Fax 0044 (0) 1909 560860 E-Mail zookeurope@zook.cc

**ZOOK** EUROPE LTD



visit us on the web at www.zook.cc